ZANEEN

GROOVE SQUARE SUSPENSION

A30811	-		-	-	-
base number	LED Dimming	Color Temperature	Finishes	Finishes	Finishes

1.To build a product code in our configurator select the specify button on the base model # product page

2. To build a manual product code on this datasheet choose from the options listed below in blue font and add the suffix to the base model #

GENERAL

Series: Groove	
Subseries: Groove Square	
Brand: Prolicht	
Division: Architectural	
Mounting Type: Suspension	
Mounting Location: Ceiling	
Subcategory: Profile	

Brand: Prolicht
Division: Architectural
Mounting Type: Suspension
Mounting Location: Ceiling
Subcategory: Profile
PHYSICAL
Shape: Rectangle
Length (mm): 895
Length (in): 35 1/4
Width (mm): 80
Width (in): $3\frac{1}{8}$
Height (mm): 120
Height (in): $4\frac{3}{4}$
Max. Overall Height (mm): 2120
Max. Overall Height (in): 83 1/16
Light Distribution: Direct
Weight (kg): 4.496
Weight (lbs): 9.911
Diffuser: PMMA - Opal
Fixture Finish: ANA / SSR / BKV / CWI / CRY / HAB /MSR / UFT / ITA / RUA /

OGR / FTG / MYG / RWR / LOD / PUS / FRO / FUP / KIA / POP / BLS / SPG / MEY / GOH / GUM / CHC / COM / ABZ / JAG / OBR / MOS / ROR

Fixture Material: Aluminum

Cable Details: 2000mm or 4000mm Transparent Cable Upon Request: Cable colour - White / Black / Orange / Red

ELECTRICAL

Lamp Type: LED (Zhaga Standard) Input Wattage (W): 15.2 Total Output Wattage (W): 12 / 11.1 (3500K) Dimming: 0-10V Dimming / Phase Dimming (120Vac Only) Driver Included: Yes Driver Location: Integrated Driver Type: Constant Current - 120 / 277Vac Driver Class: Class 2 Input Voltage (V): 120 - 277 Constant Current (MA): 350 / 375 (3500K)

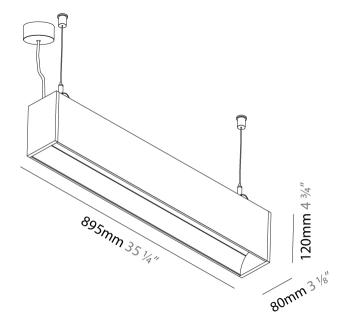
Color Temperature (°K): 3000 / 3500 / 4000 Max. Delivered Lumen (lm): 1030 / 1058 / 1080 CRI: >90 CRI Lamp Life (hrs): 50000

OPTICAL

RATINGS AND CERTIFICATIONS

PROJECT			
TYPE			
SPECIFIER			
QUANTITY			
DATE			





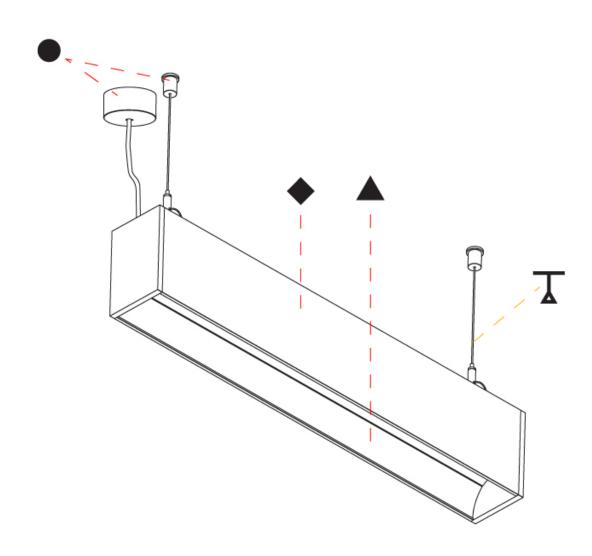




GROOVE SQUARE SUSPENSION

A30811-

PROJECT		
TYPE		
SPECIFIER		
QUANTITY		
DATE		





ZANEEN

GROOVE SQUARE SUSPENSION

A30812	-		-	-	-
base number	LED Dimming	Color	Finishes	Finishes	Finishes

1.To build a product code in our configurator select the specify button on the base model # product page

2. To build a manual product code on this datasheet choose from the options listed below in blue font and add the suffix to the base model #

GENERAL

Series: Groove	
Subseries: Groove Square	
Brand: Prolicht	
Division: Architectural	
Mounting Type: Suspension	
Mounting Location: Ceiling	
Subcategory: Profile	

Dianari rotterie
Division: Architectural
Mounting Type: Suspension
Mounting Location: Ceiling
Subcategory: Profile
PHYSICAL
Shape: Rectangle
Length (mm): 1175
Length (in): 46 ¹ / ₄
Width (mm): 80
Width (in): $3\frac{1}{8}$
Height (mm): 120
Height (in): 4 1/4
Max. Overall Height (mm): 2120
Max. Overall Height (in): 83 $\frac{7}{16}$
Light Distribution: Direct
Weight (kg): 5.595
Weight (lbs): 12.334
Diffuser: PMMA - Opal
Fixture Finish: ANA / SSR / BKV / CWI / CRY / HAB /MSR / UFT / ITA / RUA /

OGR / FTG / MYG / RWR / LOD / PUS / FRO / FUP / KIA / POP / BLS / SPG / MEY / GOH / GUM / CHC / COM / ABZ / JAG / OBR / MOS / ROR

Fixture Material: Aluminum

Cable Details: 2000mm or 4000mm Transparent Cable Upon Request: Cable colour - White / Black / Orange / Red

ELECTRICAL


Lamp Type: LED (Zhaga Standard) Input Wattage (W): 20.2 Total Output Wattage (W): 16 / 12.8 (3500K) Dimming: 0-10V Dimming / Phase Dimming (120Vac Only) Driver Included: Yes Driver Location: Integrated Driver Type: Constant Current - 120 / 277Vac Driver Class: Class 2 Input Voltage (V): 120 - 277 Constant Current (MA): 350 / 400 (3500K)

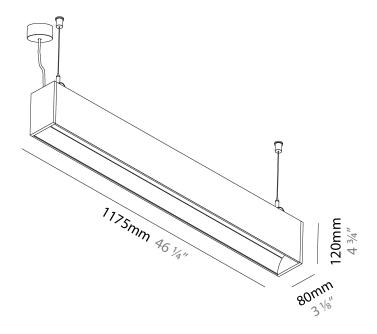
Color Temperature (°K): 3000 / 3500 / 4000 Max. Delivered Lumen (lm): 1370 / 1421 / 1450 CRI: >90 CRI Lamp Life (hrs): 50000

OPTICAL

RATINGS AND CERTIFICATIONS

PROJECT	
ТҮРЕ	
SPECIFIER	
QUANTITY	
DATE	





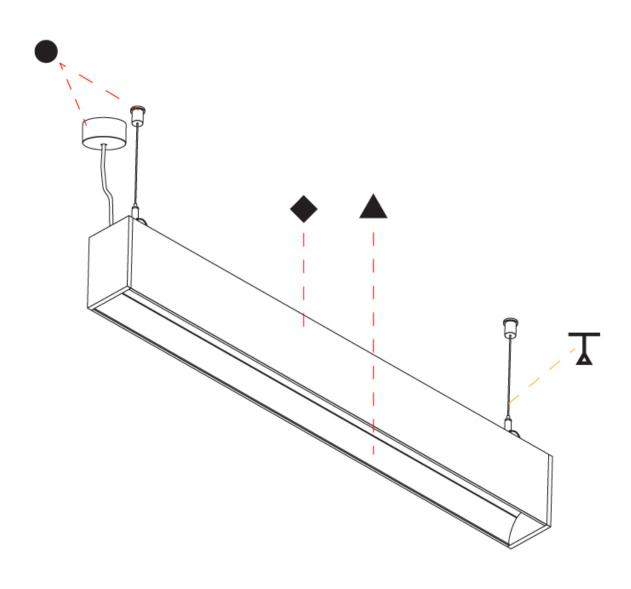




GROOVE SQUARE SUSPENSION

A30812-

PROJECT	
ТҮРЕ	
SPECIFIER	
QUANTITY	
DATE	





ZANEEN®

GROOVE SQUARE TRIMLESS

A35649	•		-	-
base number	LED Dimming	Color	Finishes (Diamond)	Ceiling Thickness

1.To build a product code in our configurator select the specify button on the base model # product page

2. To build a manual product code on this datasheet choose from the options listed below in blue font and add the suffix to the base model #

GENERAL

Series: Groove	
Subseries: Groove Square	
Brand: Prolicht	
Division: Architectural	
Mounting Type: Trimless	
Mounting Location: Ceiling	
Subcategory: Profile	

Mounting Type: Trimless
Mounting Location: Ceiling
Subcategory: Profile
PHYSICAL
Shape: Rectangle
Length (mm): 880
Length (in): 34 ⁵ / ₈
Width (mm): 75
Width (in): 2 15/16
Height (mm): 135
Height (in): 5 1/16
Ceiling Thickness (mm): 10 / 12.5 / 15
Ceiling Thickness (in): 3/8 or 1/2 or 9/16
Min. Recessing Depth (mm): 170
Min. Recessing Depth (in): 6 11/16
Light Distribution: Direct
Weight (kg): 3.786
Weight (lbs): 8.33
Diffuser: PMMA - Opal

Fixture Material: Aluminum

Cut-out Measurements: 890mm / 35 1/16" x 92mm / 3 5/8"

Fixture Finish: SSR / BKV / CWI / CRY / HAB / UFT / ITA / RUA / FTG / MYG / LOD / PUS / FRO / FUP / KIA / POP / BLS / SPG / MEY / GOH / GUM / CHC /

Upon Request: Unique Sizes Unique Ceiling Thickness

COM / ABZ / JAG / OBR / MOS / ROR

ELECTRICAL

Lamp Type: LED (Zhaga Standard)
Input Wattage (W): 15.2
Total Output Wattage (W): 12 / 11.2 (3500K)
Dimming: 0-10V Dimming / Phase Dimming (120Vac Only)
Driver Included: Yes
Driver Location: Integrated
Driver Type: Constant Current - 120 / 277Vac
Driver Class: Class 2
Input Voltage (V): 120 - 277
Constant Current (MA): 350 / 375 (3500K)

LED

Color Temperature (°K): 3000 / 3500 / 4000

Max. Delivered Lumen (lm): 1030 / 1058 / 1080


CRI: >90 CRI

Lamp Life (hrs): 50000

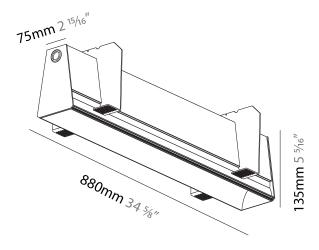
Upon Request: Special Color Temperature RGB-W Tunable White CRI (no minimum qty) price increase + longer lead time

OPTICAL

RATINGS AND CERTIFICATIONS











GROOVE SQUARE TRIMLESS

A35649-

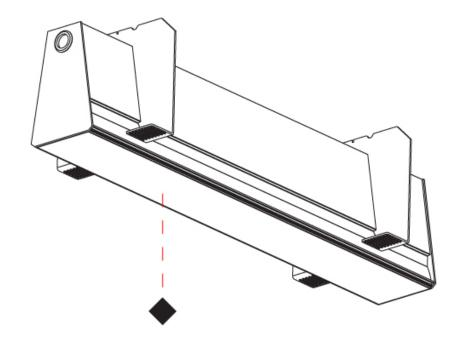
PROJECT

TYPE

SPECIFIER

QUANTITY

DATE





ZANEEN

GROOVE ROUND TRIMLESS

A35654	-	-	-	-
base number	LED	Color	Finishes	Ceiling

1.To build a product code in our configurator select the specify button on the base model # product page

2. To build a manual product code on this datasheet choose from the options listed below in blue font and add the suffix to the base model #

GENERAL

Series: Groove	
Subseries: Groove Round	
Brand: Prolicht	
Division: Architectural	
Mounting Type: Trimless	
Mounting Location: Ceiling	
Subcategory: Profile	

Division: Architecturat
Mounting Type: Trimless
Mounting Location: Ceiling
Subcategory: Profile
PHYSICAL
Shape: Oblong
Length (mm): 950
Length (in): 37 ³ / ₈
Width (mm): 75
Width (in): 2 15/16
Height (mm): 135
Height (in): 5 \(\frac{5}{16} \)
Ceiling Thickness (mm): 10 / 12.5 / 15
Ceiling Thickness (in): 3/8 or 1/2 or 9/16
Min. Recessing Depth (mm): 170
Min. Recessing Depth (in): 6 11/16
Light Distribution: Direct
Weight (kg): 4.115
Weight (lbs): 9.1
Installation Requirement: Ceiling Thickness: 10mm / 12mm / 15mm
Diffuser: PMMA - Opal

Fixture Finish: SSR / BKV / CWI / CRY / HAB / UFT / ITA / RUA / FTG / MYG / LOD / PUS / FRO / FUP / KIA / POP / BLS / SPG / MEY / GOH / GUM / CHC / COM / ABZ / JAG / OBR / MOS / ROR Fixture Material: Aluminum

Cut-out Measurements: 968mm / 38 1/8" x 92mm / 3 5/8" Upon Request: Unique Sizes Unique Ceiling Thickness

ELECTRICAL Lamp Type: LED (Zhaga Standard)

Input Wattage (W): 15.2 Total Output Wattage (W): 12 / 11.1 (3500K) Dimming: 0-10V Dimming / Phase Dimming (120Vac Only) Driver Included: Yes Driver Location: Integrated Driver Type: Constant Current - 120 / 277Vac Driver Class: Class 2 Input Voltage (V): 120 - 277


Color Temperature (°K): 3000 / 3500 / 4000 Max. Delivered Lumen (lm): 1030 / 1058 / 1080 CRI: >90 CRI Lamp Life (hrs): 50000 Upon Request: Special Color Temperature RGB-W Tunable White CRI (no minimum qty) price increase + longer lead time

RATINGS AND CERTIFICATIONS

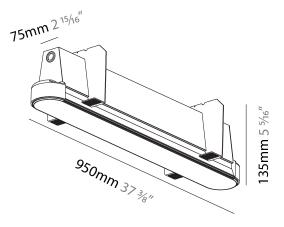
Constant Current (MA): 350 / 375 (3500K)

Certified By: Certified for North American Standards

IP rating: IP20







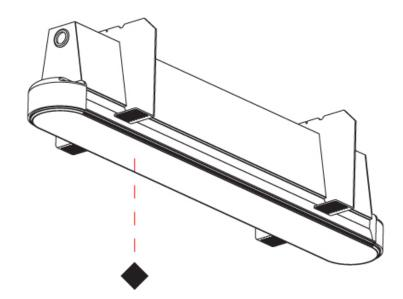




GROOVE ROUND TRIMLESS

A35654-

PROJECT		
TYPE		
SPECIFIER		
QUANTITY		
DATE		





ZANEEN_®

GROOVE SQUARE RECESSED

A35659	-		-	-
base number	LED	Color	Finishes	Finishes
	Dimming	Temperature		

1.To build a product code in our configurator select the specify button on the base model # product page

2. To build a manual product code on this datasheet choose from the options listed below in blue font and add the suffix to the base model #

GENERAL

Series: Groove	
Subseries: Groove Square	
Brand: Prolicht	
Division: Architectural	
Mounting Type: Recessed	
Mounting Location: Ceiling	
Subcategory: Profile	

Mounting Type: Recessed
Mounting Location: Ceiling
Subcategory: Profile
PHYSICAL
Shape: Rectangle
Length (mm): 900
Length (in): 35 7/16
Width (mm): 92
Width (in): 3 $\frac{5}{8}$
Height (mm): 120
Height (in): 4 ³ / ₄
Ceiling Thickness (mm): 10 - 25
Ceiling Thickness (in): 3/8 - 1
Min. Recessing Depth (mm): 160
Min. Recessing Depth (in): 6 1/16
Light Distribution: Direct
Weight (kg): 4.083
Weight (lbs): 9.98
Diffuser: PMMA - Opal
Fixture Finish: ANA / SSR / BKV / CWI / CRY / HAB /MSR / UFT / ITA / RUA

Fixture Finish: ANA / SSR / BKV / CWI / CRY / HAB /MSR / UFT / ITA / RUA / OGR / FTG / MYG / RWR / LOD / PUS / FRO / FUP / KIA / POP / BLS / SPG / MEY / GOH / GUM / CHC / COM / ABZ / JAG / OBR / MOS / ROR

Fixture Material: Aluminum

Lamp Type: LED (Zhaga Standard)

Cut-out Measurements: 890mm / 35 1/16" x 85mm / 3 3/8"

ELECTRICAL

Input Wattage (W): 15.2
Total Output Wattage (W): 12 / 11.1 (3500K)
Dimming: 0-10V Dimming / Phase Dimming (120Vac Only)
Driver Included: Yes
Driver Location: Integrated
Driver Type: Constant Current - 120 / 277Vac
Driver Class: Class 2
Input Voltage (V): 120 - 277
Constant Current (MA): 350 / 375 (3500K)

LED

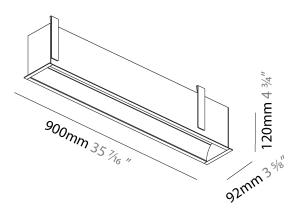
Color Temperature (°K): 3000 / 3500 / 4000	
Max. Delivered Lumen (lm): 1030 / 1058 / 1080	
CRI: >90 CRI	
Lamp Life (hrs): 50000	

OPTICAL

RATINGS AND CERTIFICATIONS

PROJECT		
TYPE		
SPECIFIER		
QUANTITY		
DATE		







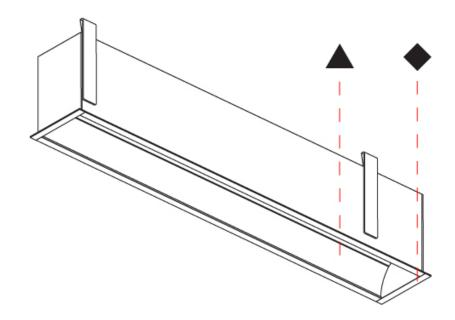


GROOVE SQUARE RECESSED

A35659-

PROJECT
TYPE

SPECIFIER
QUANTITY
DATE







GROOVE SQUARE SURFACE

A3D128	-		-	-
base number	LED	Color	Finishes	Finishes
	Dimming	Temperature		

1.To build a product code in our configurator select the specify button on the base model # product page

2. To build a manual product code on this datasheet choose from the options listed below in blue font and add the suffix to the base model #

GENERAL

Series: Groove	
Subseries: Groove Square	
Brand: Prolicht	
Division: Architectural	
Mounting Type: Surface	
Mounting Location: Ceiling	
Subcategory: Profile	

Mounting Type: Surface Mounting Location: Ceiling Subcategory: Profile PHYSICAL Shape: Rectangle Length (mm): 895 Length (in): 35 ½ Width (mm): 80 Width (in): 3 ½ Height (in): 4 ¾ Light Distribution: Direct Weight (kg): 4.155 Weight (kg): 4.155 Weight (lbs): 9.14 Diffuser: PMMA - Opal Fixture Finish: ANA / SSR / BKY / CWI / CRY / HAB /MSR / UFT / ITA / RUA / OGR / FTG / MYG / RWR / LOD / PUS / FRO / FUP / KIA / POP / BLS / SPG / MEY / GOH / GUM / CHC / COM / ABZ / JAG / OBR / MOS / ROR	Division: Architectural
Subcategory: Profile PHYSICAL Shape: Rectangle Length (mm): 895 Length (in): 35 ½ Width (mm): 80 Width (in): 3 ½ Height (mm): 120 Height (in): 4 ¾ Light Distribution: Direct Weight (kg): 4.155 Weight (lbs): 9.14 Diffuser: PMMA - Opal Fixture Finish: ANA / SSR / BKV / CWI / CRY / HAB /MSR / UFT / ITA / RUA / OGR / FTG / MYG / RWR / LOD / PUS / FRO / FUP / KIA / POP / BLS / SPG /	Mounting Type: Surface
PHYSICAL Shape: Rectangle Length (mm): 895 Length (in): 35 ½ Width (mm): 80 Width (in): 3 ½ Height (mm): 120 Height (in): 4 ¾ Light Distribution: Direct Weight (kg): 4.155 Weight (lbs): 9.14 Diffuser: PMMA - Opal Fixture Finish: ANA / SSR / BKV / CWI / CRY / HAB /MSR / UFT / ITA / RUA / OGR / FTG / MYG / RWR / LOD / PUS / FRO / FUP / KIA / POP / BLS / SPG /	Mounting Location: Ceiling
Shape: Rectangle Length (mm): 895 Length (in): 35 ½ Width (mm): 80 Width (in): 3 ½ Height (mm): 120 Height (in): 4 ¾ Light Distribution: Direct Weight (kg): 4.155 Weight (lbs): 9.14 Diffuser: PMMA - Opal Fixture Finish: ANA / SSR / BKV / CWI / CRY / HAB /MSR / UFT / ITA / RUA / OGR / FTG / MYG / RWR / LOD / PUS / FRO / FUP / KIA / POP / BLS / SPG /	Subcategory: Profile
Length (inn): 895 Length (in): 35 \(^1_4\) Width (mm): 80 Width (in): 3 \(^1_6\) Height (mm): 120 Height (in): 4 \(^3_4\) Light Distribution: Direct Weight (kg): 4.155 Weight (lbs): 9.14 Diffuser: PMMA - Opal Fixture Finish: ANA / SSR / BKV / CWI / CRY / HAB /MSR / UFT / ITA / RUA / OGR / FTG / MYG / RWR / LOD / PUS / FRO / FUP / KIA / POP / BLS / SPG /	PHYSICAL
Length (in): 35 \(^1_4\) Width (mm): 80 Width (in): 3 \(^1_6\) Height (mm): 120 Height (in): 4 \(^1_4\) Light Distribution: Direct Weight (kg): 4.155 Weight (lbs): 9.14 Diffuser: PMMA - Opal Fixture Finish: ANA / SSR / BKV / CWI / CRY / HAB /MSR / UFT / ITA / RUA / OGR / FTG / MYG / RWR / LOD / PUS / FRO / FUP / KIA / POP / BLS / SPG /	Shape: Rectangle
Width (mm): 80 Width (in): 3 ½ Height (mm): 120 Height (in): 4 ¾ Light Distribution: Direct Weight (kg): 4.155 Weight (lbs): 9.14 Diffuser: PMMA - Opal Fixture Finish: ANA / SSR / BKV / CWI / CRY / HAB /MSR / UFT / ITA / RUA / OGR / FTG / MYG / RWR / LOD / PUS / FRO / FUP / KIA / POP / BLS / SPG /	Length (mm): 895
Width (in): 3 1/8 Height (mm): 120 Height (in): 4 3/4 Light Distribution: Direct Weight (kg): 4.155 Weight (lbs): 9.14 Diffuser: PMMA - Opal Fixture Finish: ANA / SSR / BKV / CWI / CRY / HAB /MSR / UFT / ITA / RUA / OGR / FTG / MYG / RWR / LOD / PUS / FRO / FUP / KIA / POP / BLS / SPG /	Length (in): 35 1/4
Height (mm): 120 Height (in): 4 ³ / ₄ Light Distribution: Direct Weight (kg): 4.155 Weight (lbs): 9.14 Diffuser: PMMA - Opal Fixture Finish: ANA / SSR / BKV / CWI / CRY / HAB /MSR / UFT / ITA / RUA / OGR / FTG / MYG / RWR / LOD / PUS / FRO / FUP / KIA / POP / BLS / SPG /	Width (mm): 80
Height (in): 4 3/4 Light Distribution: Direct Weight (kg): 4.155 Weight (lbs): 9.14 Diffuser: PMMA - Opal Fixture Finish: ANA / SSR / BKV / CWI / CRY / HAB /MSR / UFT / ITA / RUA / OGR / FTG / MYG / RWR / LOD / PUS / FRO / FUP / KIA / POP / BLS / SPG /	Width (in): 3 1/8
Light Distribution: Direct Weight (kg): 4.155 Weight (lbs): 9.14 Diffuser: PMMA - Opal Fixture Finish: ANA / SSR / BKV / CWI / CRY / HAB /MSR / UFT / ITA / RUA / OGR / FTG / MYG / RWR / LOD / PUS / FRO / FUP / KIA / POP / BLS / SPG /	Height (mm): 120
Weight (kg): 4.155 Weight (lbs): 9.14 Diffuser: PMMA - Opal Fixture Finish: ANA / SSR / BKV / CWI / CRY / HAB /MSR / UFT / ITA / RUA / OGR / FTG / MYG / RWR / LOD / PUS / FRO / FUP / KIA / POP / BLS / SPG /	Height (in): 4 ³ / ₄
Weight (lbs): 9.14 Diffuser: PMMA - Opal Fixture Finish: ANA / SSR / BKV / CWI / CRY / HAB /MSR / UFT / ITA / RUA / OGR / FTG / MYG / RWR / LOD / PUS / FRO / FUP / KIA / POP / BLS / SPG /	Light Distribution: Direct
Diffuser: PMMA - Opal Fixture Finish: ANA / SSR / BKV / CWI / CRY / HAB /MSR / UFT / ITA / RUA / OGR / FTG / MYG / RWR / LOD / PUS / FRO / FUP / KIA / POP / BLS / SPG /	Weight (kg): 4.155
Fixture Finish: ANA / SSR / BKV / CWI / CRY / HAB /MSR / UFT / ITA / RUA / OGR / FTG / MYG / RWR / LOD / PUS / FRO / FUP / KIA / POP / BLS / SPG /	Weight (lbs): 9.14
OGR / FTG / MYG / RWR / LOD / PUS / FRO / FUP / KIA / POP / BLS / SPG /	Diffuser: PMMA - Opal
	OGR / FTG / MYG / RWR / LOD / PUS / FRO / FUP / KIA / POP / BLS / SPG /

Fixture Material: Aluminum

ELECTRICAL

Lamp Type: LED (Zhaga Standard)

Input Wattage (W): 15.2

Total Output Wattage (W): 12 / 11.1 (3500K)

Dimming: 0-10V Dimming / Phase Dimming (120Vac Only)

Driver Included: Yes

Driver Location: Integrated

Driver Type: Constant Current - 120 / 277Vac

Driver Class: Class 2

Input Voltage (V): 120 - 277

Constant Current (MA): 350 / 375 (3500K)

Color Temperature (°K): 3000 / 3500 / 4000

Max. Delivered Lumen (lm): 1030 / 1058 / 1080

CRI: >90 CRI


Lamp Life (hrs): 50000


OPTICAL

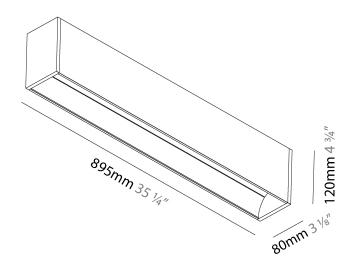
RATINGS AND CERTIFICATIONS

Certified By: Certified for North American Standards

IP rating: IP20







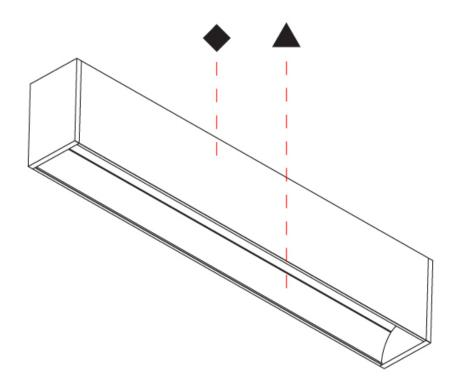




GROOVE SQUARE SURFACE

A3D128-

PROJECT
TYPE
SPECIFIER
QUANTITY
DATE







GROOVE

COLOR FINISH CHART

	PROJECT
	TYPE
	SPECIFIER
	QUANTITY
	DATE

Fixture Finish



Digital: Not all screens are calibrated the same, and therefore, colors will appear differently between screens. **Physical:** When texture is involved, there will be variations in color, character and tone within a product series and between product families.

Gun Metal: No Gun Metal finish is alike. It combines a mixture of transparent and black color particles which ensures a highly individual effect and no luminaire being identical. **Champagne Cream, Copper Mine, Ancient Bronze + Jazz Gold:** These finishes have slight fading from specific powder coating production. Each luminaire will slightly vary.





GROOVE

PROJECT		
TYPE		
SPECIFIER		
QUANTITY		
DATE		

LEGEND

<u></u>	floor-mounted	¥	pivotable	⊛	special LED (upon request) RGB, RGBW, tunable, gold+, meat+, art+, fashion+
7	wall and ceiling: recessed and surface mounted	S	rotating	0	warm dim / natural dimming LED
\uparrow	ceiling-mounted and wall-mounted	Œ	illuminate tilted	0	rechargeable battery powered
\rightarrow	wall-mounted	I	color of suspension cable	In-sec	fixture with natural vivid LED (upon request)
Y	omni-directional light distribution	←…	length of suspension cable	CRI	color rendering index
	direct light distribution		reflector degree selection	(K)	color temperature
X	direct/indirect light distribution	s s	super spot	LM	lumen (luminous flux)
Y	indirect light distribution	*	lens	₩	efficacy (lumens per watt)
	asymmetric light distribution	8	lens pack	UGR	Unified Glare Rating (UGR) range from 5-40
	aura light distribution	0	shine ring	*	marine grade (AISI 316 stainless steel)
R	round wall or ceiling cut-out	0	integrated shine ring with diffuser	30	walk on
Z)	square wall or ceiling cut-out		free individual colors 01-29	②	drive on
4	the supplied jig specifies the cutout dimensions	0	individual colors: 00 (free of charge), 01-25 (extra charge)	DSC	Dark Sky Compliance
□ +,+	minimum distance (meters) lamp - object	♦	luminaire part to be colored (F1)	Ġ	Americans with Disabilities Act (less than 4" off the wall located between 27"-84" from floor)
$\hat{\pm}$	recessed depth	lack	luminaire part to be colored (F2)		lamp protected against explosion
<u></u>	ceiling thickness in mm		luminaire part to be colored (F3)	(A)	blown glass using traditional methods by master glass blower
1	ceiling thickness selection		luminaire part to be colored (F4)	10	acoustic material
	dimmable DP (phase), DV (0-10V), DD (dali), DS (step-dim)		luminaire part to be colored (F5)		protection class I, protection insulation
<u>جه</u>	included or excluded LED driver/transformer/ control gear	•	color of 3-circuit adaptor		protection class II, protection insulation
8	separately switchable	\odot	indirect diffuser		ETL Certified to UL and CSA Standards
9	sensor	0	direct diffuser	շ (Մ) սո	UL Certified to UL and CSA Standards
	remote control	0	ball-proof (upon request)	(1)	CSA Certified to UL and CSA Standards
J	available upon request	9	accessory	(Z)	Certified for North American Standards

IP RATING

IP20	protected against ingress of solid bodies greater than 12.5mm (finger)
IP33	protected against ingress of solid bodies greater than 2.5mm protected against sprays of water up to 60 degrees from the vertical (rain)
IP40	protected against ingress of solid bodies greater than 1mm (wire) no protection against the ingress of moisture
IP43	protected against ingress of solid bodies greater than 1mm (wire) protected against sprays of water up to 60 degrees from the vertical (rain)
IP44	protected against ingress of solid bodies greater than 1mm (wire) protected against water splashed from all directions
IP54	protected against limited ingress of dust (wet rooms/covered outdoor areas) protected against water splashed from all directions
IP65	protected against ingress of dust protected against jets of water
IP66	protected against ingress of dust protected against powerful jets of water or heavy seas
IP67	protected against ingress of dust protected against immersion of water between 15cm - 1m for 30 minutes
IP68	protected against ingress of dust protected against immersion of water under pressure for long periods

IK RATING

above the surface)

IK02	protected against 0.2 joules impact (equivalent to 0.25kg mass dropped from 80mm above the surface)
ІКОЗ	protected against 0.35 joules impact (equivalent to 0.25kg mass dropped from 140mm above the surface)
IK04	protected against 0.5 joules impact (equivalent to 0.25kg mass dropped from 200mm above the surface)
IK05	protected against 0.7 joules impact (equivalent to 0.25kg mass dropped from 280mm above the surface)
IK06	protected against 1 joules impact (equivalent to 0.25kg mass dropped from 400mm above the surface)
IK07	protected against 2 joules impact (equivalent to 0.5kg mass dropped from 400mm above the surface)
IK08	protected against 5 joules impact (equivalent to 1.7kg mass dropped from 300mm above the surface)
IK09	protected against 10 joules impact (equivalent to 5.0kg mass dropped from 200mm above the surface)

protected against 20 joules impact (equivalent to 5.0kg mass dropped from 400mm above the surface)

protected against 0.14 joules impact (equivalent to 0.25kg mass dropped from 56mm